

Office of Planning & Research

Spring 2020

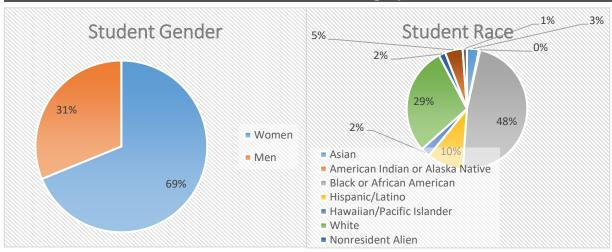
Fourteenth-Day Enrollment Report

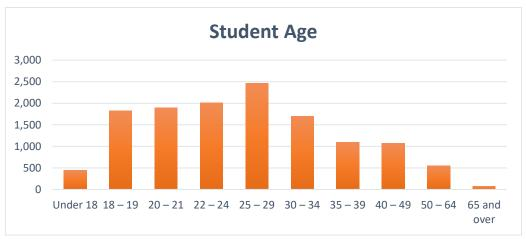


Table of Contents

	page no.
Student Demographics Gender Ethnicity Age	1
General Statistics Full-time/Part-time Status Scheduled Credit Hours/ FTE's Campus	2
Enrollment by Admission Status	3
Enrollment by Classification	3
Enrollment by Division	4
Enrollment by Award	4
Enrollment by Course Location, SCH	5
Top Ten Most Popular Majors	6
College-wide Enrollment by Program	7

Student Demographics

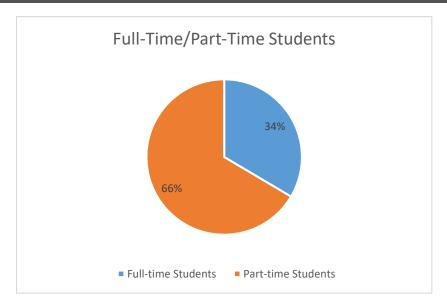


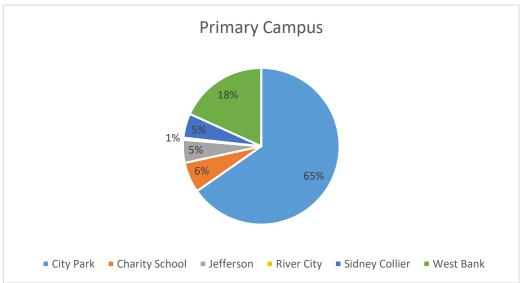


	Spring 2020		
Gender & Race	Number Percer		
Women	9,045	69%	
Men	4,097	31%	
Asian	422	3%	
American Indian or			
Alaska Native	42	0%	
Black or African American	6,254	48%	
Hispanic/Latino	1,278	10%	
Hawaiian/Pacific Islander	337	3%	
White	3,800	29%	
Nonresident Alien	234	2%	
Two or More Races	624	5%	
Race & Ethnicity Unknown	151	1%	
Total	13,142	100%	

	Spring 2020		
Age	Number	Percent	
Under 18	445	3%	
18 – 19	1,823	14%	
20 – 21	1,891	14%	
22 – 24	2,011	15%	
25 – 29	2,467	19%	
30 – 34	1,702	13%	
35 – 39	1,098	8%	
40 – 49	1,075	8%	
50 – 64	554	4%	
65 and over	76	1%	
Total	13,142	100%	
Average Age	28.2		

General Statistics



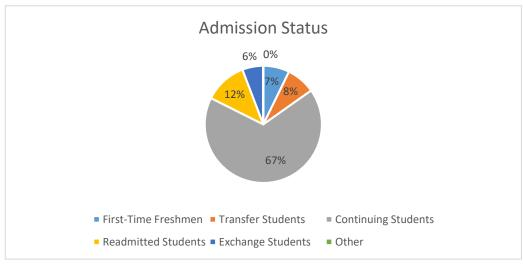


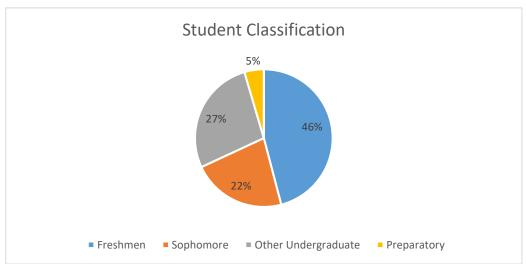
	Spring 2020		
Full-Time/Part-Time Status	Number	Percent	
Full-time Students	4,403	34%	
Part-time Students	8,739	66%	

Total Credit Enrollment	13,142	100%
FTE (based on 12 SCH)	9,829	
SCH	117,945	

	Spring	Spring 2020		
Campus	Number	Percent		
City Park	8,581	65%		
Charity School	827	6%		
Jefferson	623	5%		
River City	56	0%		
Sidney Collier	660	5%		
West Bank	2,395	18%		
Enrollment	13,142	100%		

Enrollment by Admission Status & Classification

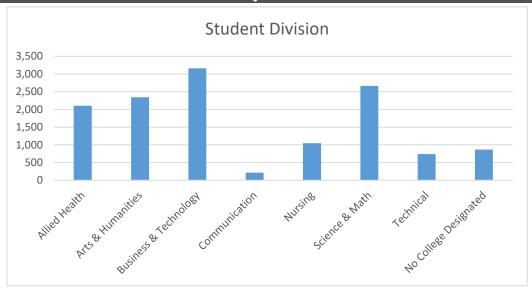


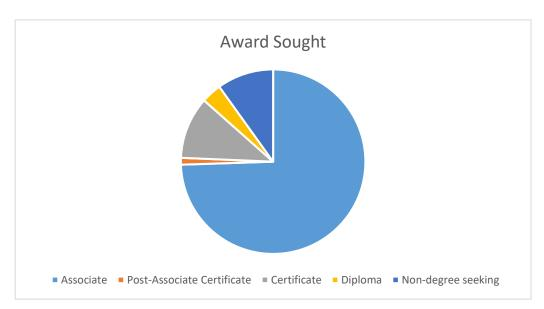


	Spring 2020		
Admission Status	Number Percent		
First-Time Freshmen	949	7%	
Transfer Students	1,048	8%	
Continuing Students	8,831	67%	
Readmitted Students	1,552	12%	
Exchange Students	757	6%	
Other	5	0%	
Total	13,142	100%	

	Spring 2019		
Classification	Number	Percent	
Freshmen	6,035	46%	
Sophomore	2,913	22%	
Other Undergraduate	3,596	27%	
Preparatory	598	5%	
Total	13,142	100%	

Enrollment by Division & Award

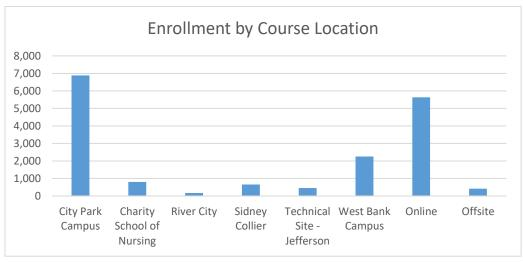


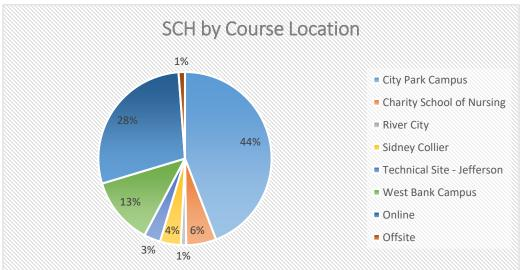


	Spring 2020		
Division	Number	Percent	
Allied Health	2,103	16%	
Arts & Humanities	2,345	18%	
Business & Technology	3,163	24%	
Communication	216	2%	
Nursing	1,045	8%	
Science & Math	2,665	20%	
Technical	738	6%	
No College Designated	867	7%	
College Total	13,142	100%	

	Spring 2020		
Award	Number Percen		
Associate	9788	74%	
Post-Associate Certificate	156	1%	
Certificate	1430	11%	
Diploma	465	4%	
Non-degree seeking	1303	10%	
College Total	13,142	100%	

Enrollment by Course Location/Class Campus

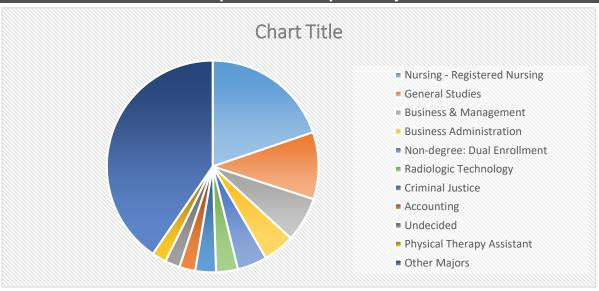




Spring 2020	Enrollment by Course Location		SCH by Loca	
Campus	Number	Percent	SCH	Percent
City Park Campus	6,889	40%	52,089	44%
Charity School of Nursing	803	5%	6,622	6%
River City	167	1%	1,181	1%
Sidney Collier	654	4%	4,571	4%
Technical Site - Jefferson	456	3%	3,631	3%
West Bank Campus	2,250	13%	14,870	13%
Online	5,631	33%	33,561	28%
Offsite	418	2%	1,407	1%
College Total	17,268	100%	117,932	100%

Note: Students may enroll courses on different locations, the combined figure is more than headcount total.

Top Ten Most Popular Majors



Ton Twenty Most Popular Majore	Spring 2020		
Top Twenty Most Popular Majors	Number	Percent	
Nursing - Registered Nursing	2598	19.8%	
General Studies	1344	10.2%	
Business & Management	899	6.8%	
Business Administration	629	4.8%	
Non-degree: Dual Enrollment	597	4.5%	
Radiologic Technology	438	3.3%	
Criminal Justice	415	3.2%	
Accounting	319	2.4%	
Undecided	300	2.3%	
Physical Therapy Assistant	289	2.2%	
Nursing - Practical Nursing	280	2.1%	
Non-degree Seeking, No Major	270	2.1%	
Transfer Degree - A.S.	267	2.0%	
Care & Development of Young Children	265	2.0%	
Computer Information Tech	258	2.0%	
Transfer Degree - A.A.	212	1.6%	
Visual Communications-Graphic Design	166	1.3%	
Automotive Tech/Mech	158	1.2%	
Culinary Arts	153	1.2%	
Surgical Technology	152	1.2%	
Other Majors	3,133	23.8%	
Total	13,142	100%	

College-wide Enrollment by Program

Drograms of Study	
Programs of Study	Spring 2020
English as a Second Language - DE	123
English as a Second Language - N	
Non-degree Seeking, No Major	270
Non-degree: Dual Enrollment	597
Undecided	300
Uncommitted Students	1,303
Performance & Media Arts	0
Communication, Journalism	0
Business System Design	4
Computer Information Tech	258
Computer Network Tech	119
Information Security/Assurance	4
Information Tech Support	2
Web Site Design	18
Computer & Information Science	405
Barber-Styling	38
Cosmetology	95
Culinary Arts	153
Culinary Management	13
Entry Level Line Cook	9
Funeral Service Education	131
Pastry Arts	26
Personal & Culinary Services	465
Teaching Grades 1-5	134
Education	134
Archit/Design Construct Tech	66
Civil & Construction Applied Engin	60
Design & Drafting Technology	64
Elect Engineering Technology	108
Electronics Service Technology	30
Instrumentation and Control	32
Engineering Technologies	360
American Sign Language Interp	80
Foreign Languages, Literatures	80
Care & Development of Young Chi	265
Family & Consumer/Human Scie	
Legal Secretary	0
Legal Professions & Studies	0
General Studies	1,344
Transfer Degree - A.A.	212
Transfer Degree - A.S.	267
Liberal Arts & Sciences, General	1,823

Programs of Study	
	Spring 2020
Science Laboratory Technology	46
Science Technologies/Technicia	46
Criminal Justice	415
Fire Science Technology	42
Homeland Security, Law Enforce	457
Carpentry	43
Electric Line Helper	4
Electrical Technology	0
Electrician: Commercial	37
Electrician: Residential	85
Electrician: Small Industrial	12
Marine/Maintenance Electrical Ap	0
Pipefitter Apprentice	0
Painter Apprentice	0
Construction Trades	181
A+ Certification	1
AC: Certified HVAC Technician	76
AC: Master HVAC/R Technician	52
Automotive Tech/Mech	158
Computer Electronics Service	22
Industrial Maintenance Tech	9
Mechanic & Repair Technologies	318
Machine Tool Technology	26
Precision Machining	0
Sheetmetal Apprentice	0
Welding	103
Precision Production	129
Digital Photography	21
Fine Arts	0
Interior Design	0
Kitchen and Bath Design	0
Visual Communications-Graphic D	166
Visual & Performing Arts	187

College-wide Enrollment by Program

	1
Programs of Study	Spring 2020
Certified Nursing Assistant	4
Diagnostic Medical Sonography	104
Dialysis Technician	2
Dietary Manager	0
Dietetics Technician	0
Electrocardiographic (EKG) Tech	3
EMT - Basic	33
EMT - Paramedic	68
Health Information Technology	78
Massage Therapy	41
Medical Coding	103
Medical Laboratory Technician	105
Medical Registration Specialist	60
Nuclear Medicine Technology	20
Nursing - Practical Nursing	280
Nursing - Registered Nursing	2,598
Occupational Therapy Assistant	117
Ophthalmic Medical Assistant	20
Pharmacy Technician	98
Phlebotomy Technician	4
Physical Therapy Assistant	289
Polysomnographic Technology	11
Radiation Therapy	32
Radiologic Technology	438
Respiratory Care Technology	69
Surgical Technology	152
Veterinary Technology	128
Health Professions & Programs	4,857
Accounting	319
Accounting Office Assistant	27
Administrative Office Technology	0
Banking & Lending Assistant	3
Business & Management	899
Business Administration	629
Entrepreneurship	41
Hospitality Management	120
Human Resources	36
Logistics Technology	14
Real Estate	43
Retail Management	1
Business, Management, Marketi	2,132
Total	13,142

Suggested Citation

Fourteenth-Day Enrollment Report Spring 2020, February 2020. (Office of Planning and Research), Delgado Community College, New Orleans.

Content Contact

Brian Auriti, MLIS Research Manager, Institutional Research baurit@dcc.edu

The Office of Planning and Research's staff provide the administration, faculty, and staff with data resources for use in decision making, assessment, and institutional effectiveness initiatives.

Additional resources

Statistical Reports in Docushare:

http://docushare3.dcc.edu/docushare/dsweb/View/Collection-79

Office Webpage:

http://www.dcc.edu/departments/ir/